
Learn About Shapes With The Spooky Team Boo School

In this lesson, we'll learn about shapes with the help of our friends from Spooky Team Boo School. We'll learn what shapes are, how to identify them, and how to use them. So, let's get started!



Learn About Shapes with the Spooky Team (Boo School Book 1) by Geoffrey Household ★ ★ ★ ★ ★ 5 out of 5 Language : English File size : 21437 KB

Print length : 38 pages Lending : Enabled Screen Reader : Supported



What Are Shapes?

Shapes are all around us. We see them in nature, in our homes, and even in our food. A shape is a two-dimensional figure that has a definite outline. There are many different types of shapes, but some of the most common include circles, squares, triangles, and rectangles.

How To Identify Shapes

There are a few different ways to identify shapes. One way is to look at the number of sides it has. For example, a circle has no sides, a square has 4 sides, and a triangle has 3 sides. Another way to identify shapes is to look

at the angles it has. For example, a circle has no angles, a square has 4 right angles, and a triangle has 3 angles.

How To Use Shapes

Shapes can be used in a variety of ways. For example, they can be used to create art, design buildings, and even make clothing. Shapes can also be used to solve problems. For example, you can use shapes to figure out how much paint you need to paint a room or how much fabric you need to make a quilt.


Spooky Team Boo School Shape Activities


Now that you know a little bit about shapes, let's try some activities to help you learn even more. The Spooky Team Boo School has put together a few fun and educational shape activities that you can do at home or in the classroom.

- 1. Shape Scavenger Hunt: Go on a shape scavenger hunt around your house or classroom. See how many different shapes you can find. You can even take pictures of the shapes you find and create a shape collage.
- Shape Memory Match: Create a set of shape memory match cards. To make the cards, simply draw or print out different shapes on pieces of paper. Then, turn the cards upside down and try to match the shapes.
- 3. Shape Bingo: Create a shape bingo board. To make the board, simply draw or print out a grid of squares. Then, fill in each square with a different shape. To play the game, call out different shapes and have the players cover the matching shapes on their boards.

- 4. **Shape Sorting:** Collect a variety of different objects, such as toys, blocks, and food. Then, have the players sort the objects by shape.
- 5. **Shape Building:** Use different materials, such as blocks, paper, or clay, to build shapes. You can build simple shapes, such as circles and squares, or more complex shapes, such as houses and cars.

We hope you enjoyed learning about shapes with the Spooky Team Boo School. Shapes are a fun and important part of our world. They can be used to create art, design buildings, and even solve problems. So, next time you see a shape, take a moment to appreciate its unique beauty.






Learn About Shapes with the Spooky Team (Boo

School Book 1) by Geoffrey Household


****	•	5 out of 5
Language	;	English
File size	;	21437 KB
Print length	;	38 pages
Lending	;	Enabled
Screen Reader	:	Supported





Travesti Life in the Favela: An Exploration of Identity, Survival, and Resistance

In the bustling favelas of Brazil, travestis—transgender women—face a unique set of challenges and opportunities. They are often...



Corruption and Development in South Korea and the Philippines: A Comparative Analysis

Corruption is a major problem in many developing countries. It can lead to a wide range of negative consequences, including economic stagnation,...