
Basket Weaving Techniques for Beginners: A Comprehensive Guide to Tools and Techniques

Basket weaving is an ancient craft that has been practiced for centuries. It is a great way to be creative, connect with nature, and create beautiful and functional objects. If you're new to basket weaving, don't worry! This comprehensive guide will teach you everything you need to know to get started.

Before you can start weaving, you'll need to gather a few essential tools. These include:

- Weaving frame: This is the foundation of your basket. It will hold the warp (the vertical strands) in place while you weave. There are many different types of weaving frames available, so choose one that is appropriate for the size and shape of the basket you want to make.
- Warp: These are the vertical strands that run the length of the basket.
 Warp can be made from a variety of materials, such as reed, willow, or rattan.
- **Weft:** These are the horizontal strands that are woven over and under the warp. Weft can be made from the same materials as warp, or you can use different materials to create interesting effects.
- Needle: This is used to push the weft through the warp. Needles can be made from wood, metal, or bone.
- Scissors: These are used to cut the warp and weft.

Once you have your tools, you're ready to learn some basic weaving techniques. Here are a few to get you started:



BASKET WEAVING FPOR BEGINNERS: Basket Weaving Techniques, All The Tools And Beginner Friendly Weaving Directions Towards Your Diy Project

by Chef Taylor

★ ★ ★ ★ 4.4 out of 5 Language : English File size : 335 KB Text-to-Speech : Enabled Screen Reader : Supported Enhanced typesetting: Enabled Print length : 11 pages : Enabled Lending Paperback : 128 pages Item Weight : 10.9 ounces

Dimensions : $6.5 \times 0.4 \times 9.21$ inches



- Plain weave: This is the simplest weave, and it's great for beginners.
 To do a plain weave, simply overhand the weft over one warp strand and under the next. Repeat this process until you reach the end of the row.
- Twilled weave: This weave is slightly more complex than a plain weave, but it creates a beautiful and durable fabric. To do a twill weave, you'll need to overhand the weft over two warp strands and under the next two. Repeat this process until you reach the end of the row.

Basketweave: This weave is perfect for creating baskets. To do a
basketweave, you'll need to overhand the weft over two warp strands
and under the next four. Repeat this process until you reach the end of
the row.

Here are a few tips to help you get started with basket weaving:

- Start with a small project, such as a coaster or a small basket. This will help you learn the basics without getting overwhelmed.
- Use flexible materials for your first few projects. This will make it easier to learn the techniques.
- Be patient and don't be afraid to make mistakes. Basket weaving takes practice, so don't get discouraged if your first few attempts aren't perfect.
- Have fun! Basket weaving is a great way to relax and be creative.

Basket weaving is a rewarding and enjoyable craft that can be enjoyed by people of all ages. With a little practice, you can create beautiful and functional objects that will be cherished for years to come.



BASKET WEAVING FPOR BEGINNERS: Basket
Weaving Techniques, All The Tools And Beginner
Friendly Weaving Directions Towards Your Diy Project


by Chef Taylor

★★★★★ 4.4 out of 5
Language : English
File size : 335 KB
Text-to-Speech : Enabled
Screen Reader : Supported
Enhanced typesetting : Enabled

Print length : 11 pages
Lending : Enabled
Paperback : 128 pages
Item Weight : 10.9 ounces


Dimensions : 6.5 x 0.4 x 9.21 inches





Travesti Life in the Favela: An Exploration of Identity, Survival, and Resistance

In the bustling favelas of Brazil, travestis—transgender women—face a unique set of challenges and opportunities. They are often...



Corruption and Development in South Korea and the Philippines: A Comparative Analysis

Corruption is a major problem in many developing countries. It can lead to a wide range of negative consequences, including economic stagnation,...